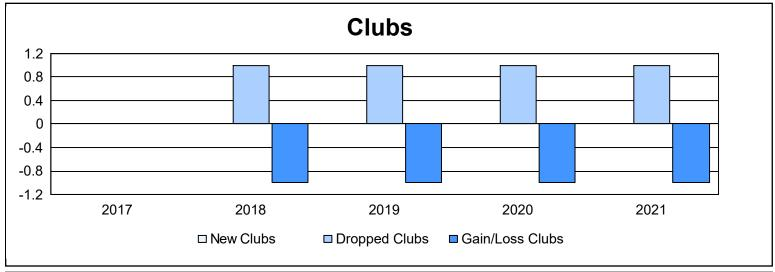
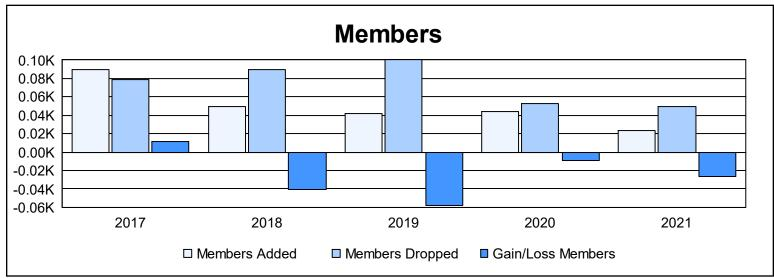
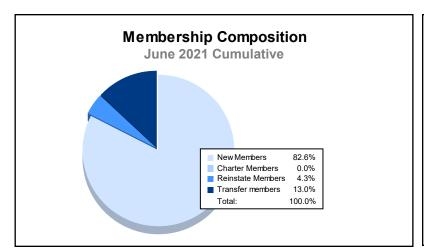
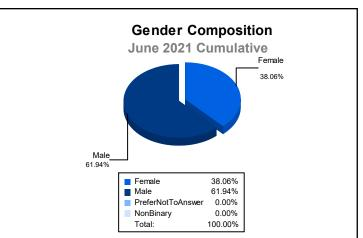
District 40 S As of June 2021 Cumulative

Year	New Clubs	Dropped Clubs	Gain/ Loss Clubs	New Members	Charter Members	Reinstate Members	Transfer Members	Total Member Added	Total Members Dropped	Gain/ Loss Members
2016-2017	0	0	0	80	0	5	5	90	79	11
2017-2018	0	1	-1	45	1	0	3	49	90	-41
2018-2019	0	1	-1	35	1	3	3	42	100	-58
2019-2020	0	1	-1	37	0	7	0	44	53	-9
2020-2021	0	1	-1	19	0	1	3	23	49	-26
Average	0	1	-1	43	0	3	3	50	74	-25









MBR0065 Page 2 of 2 8/17/2021 9:40:33AM